Roadshow Project
Somerset CB

Somerset County RFU Limited(CB)

Number of Clubs within the Somerset RFU CB	66	Number of Section One Clubs	47
Number of Clubs within a Youth Section	31	Number of Section Three Clubs	19

CLUB INFORMATION / DEVELOPMENT

CLUBS	Totals	%
Email Address	39	83%
Postcodes Details	46	98%

	Totals	%
Development Plan	25	53%
Seal of Approval	8	26%
Working Towards	2	6%
CASC Registered	13	28%

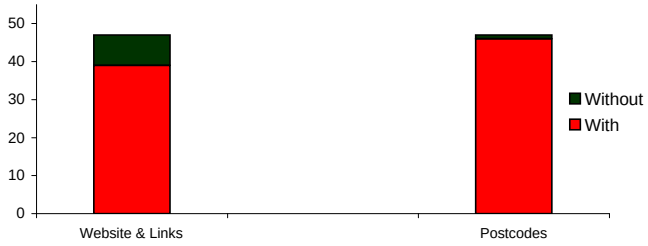

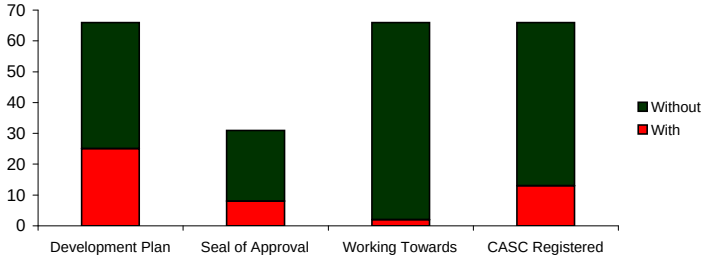

Facilities	Totals
Full Size Pitches	88
Mini Midi Pitches	48
Floodlit Pitches	0
Adequate Changing	35

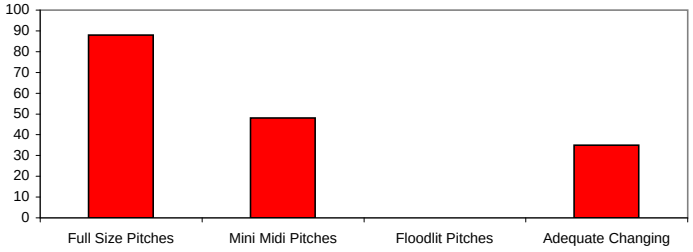

Club Ownership	Totals
Club Owned	21
Part Owned	4
Leased	7
Hire	8
Not Stated	7

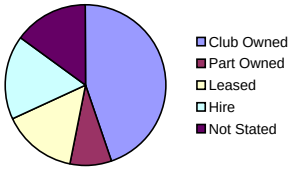

COACHING / REFEREEING

Coaching Qualifications	Total Male	Total Female
Level 1	412	10
Level 2	120	3
Level 3	13	0
Level 4	4	0

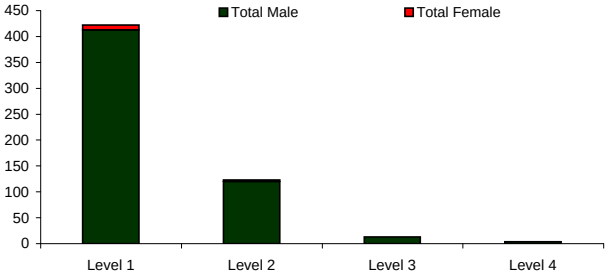

Results are based on Section One clubs only

Somerset County RFU Limited(CB)

REFEREEING

Refereeing	Total Male	Total Female	%
No. of Referees	181	0	385%

VOLUNTEERING / ADULT TEAMS

Volunteers Ages	Total Males	Total Females
0- 10	0	0
11 18	0	0
19 - 24	3	0
25 -30	10	0
31 -40	18	2
41 - 50	19	2
51 - 60	19	0
61 +	11	0
Not Stated	254	13
Totals	334	17

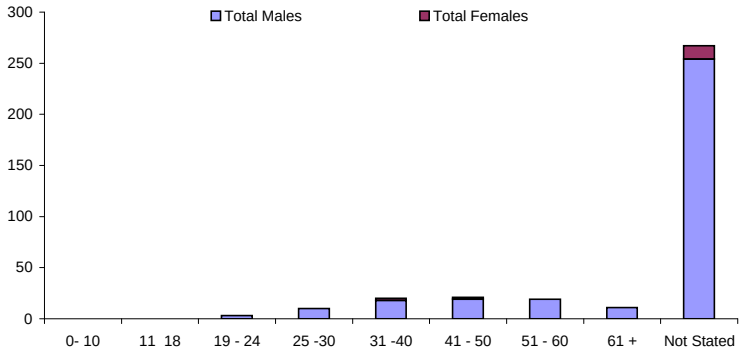

Teams	Total Males	Total Females
Adult Teams	129	8
Youth Teams	20	2
Totals	767	40

PLAYERS

Players	Total Males	Total Females
U7 - 12	3426	118
13	786	19
14	791	24
15	753	31
16	736	38
Youth 17	665	22
Adult 17	108	0
Youth 18	491	11
Adult 18	150	0
18+	3790	0
Totals	11696	263

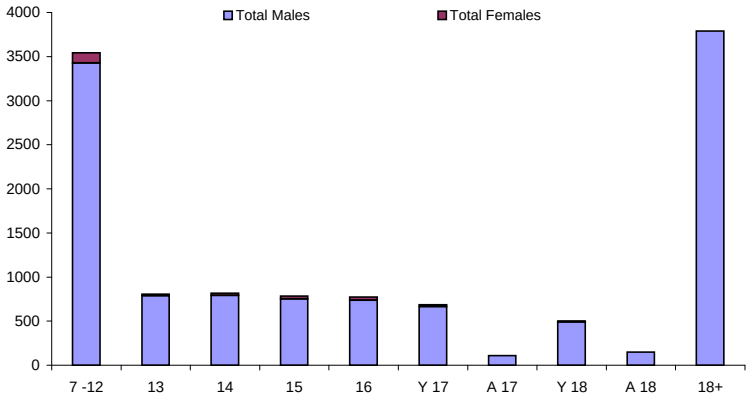

ETHNICITY AND DISABILITY OF PLAYERS

Ethnicity	Total Males	Total Females
White: British	320	
White: Other	5	0
white: Irish	1	0
Not Stated	35312	0
Totals	35638	0

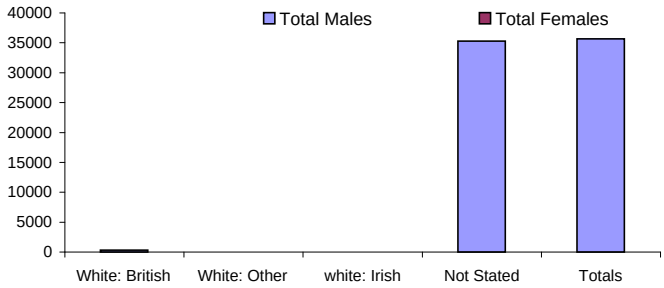

Disability	Total Males	Total Females
Learning	0	0
Sensory	0	0
Physical	0	0
Not Stated	0	0
No	0	0
Totals	0	0

Results are based on Section One clubs only